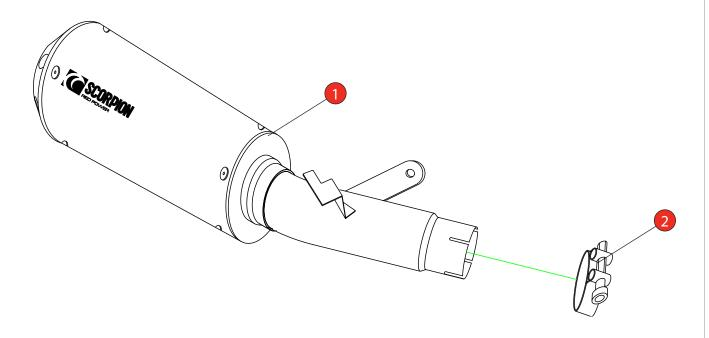






Bike	Suzuki GSX-S 1000 GT	Part No.	PSI-127
Year	2022-Current	Fit Kit	Z039.10721
Notes	Where not supplied use original fittings	dB Killer	N/A

Estimated Fitting Time: 60 Minutes



NO.	PART NO.	DESCRIPTION	QTY
1	PSC463	Red Power Silencer with CP1168	1
Fit Kit - Z039.10721			
2	Z016.10003	47-51mm Clamp	1
	Z028.10102	A4 Self Adhesive Heat Tape	1

CLASSIFICATION	Closed Circuit Product	
HOMOLOGATED	No	
DATE	04/01/2023	
ISSUE	00	
AUTHORISED	S Shipley	

 $\textbf{NOTE:} \ \texttt{ENSURE} \ \texttt{SCORPION} \ \texttt{SYSTEM} \ \texttt{IS} \ \texttt{CLEAR} \ \texttt{OF} \ \texttt{MOVING} \ \texttt{PARTS} \ \texttt{AND} \ \texttt{ALL} \ \texttt{ORIGINAL} \ \texttt{FUNCTIONS} \ \texttt{WORK} \ \texttt{CORRECTLY}.$ 







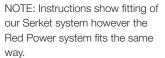


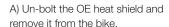


Bike	Suzuki GSX-S 1000 GT	Part No.	PSI-127
Year	2022-Current	Fit Kits	Z039.10721
Notes	Where not supplied use original fittings	dB Killer	N/A









B) Loosen the clamp holding the original silencer.

C) Support the weight of the silencer and remove the mounting bolt.

D) Remove the silencer from the bike.

E) Remove the gasket from the bike. This may have already been removed with the silencer.

F) Fit the Scorpion exhaust to the bike ensuring the clamp is over the pipe work.

G) Secure the bracket on the Scorpion silencer behind the original mounting point using the original nut and bolt. Fully tighten.

H) Fully tighten the band clamp.



























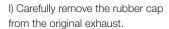




Bike	Suzuki GSX-S 1000 GT	Part No.	PSI-127
Year	2022-Current	Fit Kits	Z039.10721
Notes	Where not supplied use original fittings	dB Killer	N/A







J) Fit the rubber cap on to the bracket on the Scorpion pipe work.

K) Slide the heat shield on to the pipe work and secure with the original bolt.

## L) OPTIONAL STEP:

As a precaution we have included a sheet of heat reflective tape along with a cutting template to protect the bottom of the pannier from excess heat.





When fitted take the bike for a short ride to ensure all functions are correct. When bike & exhaust are cool enough check all nuts and bolts are still secure.











Bike	Suzuki GSX-S 1000 GT	Part No.	PSI-127
Year	2022-Current	Fit Kit	Z039.10721
Notes	Where not supplied use original fittings	dB Killer	N/A

Estimated Fitting Time: 60 Minutes



Thank you for purchasing your Scorpion Silencer.

Care of your exhaust: Please refrain from cleaning silencer with heavy solvents or abrasives!

Vielen Dank Fur den kauf eines Scorpion Schalldampfers! Pflegehinweis: Bitte verwenden Sie niemals Scheuermittel oder aggressive Reiniger zur Pflege Ihres Auspuffes!

Merci d'avoir choisi un echappement Scorpion.

Entretien de votre silencieux: Ne pas utiliser de solvants ou de produits abrasifs!

Muchas gracias por adquirir un Silencioso Scorpion. Le recomendamos no limpiar el silencioso con productos abrasivos o aquellos que contengan disolventes.





